
DE TECH

IMPLANT TECHNOLOGY

C E₂₂₉₂



"We are strong enough to carry the World."



+90 506 891 37 13

info@detechimplant.com

Başkent OSB 18 st. No:23 Sincan / ANKARA

www.detechimplant.com

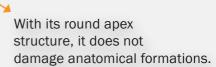
DE2



Conical HEX Connection



- Progress by cutting the bone
- It reduces stress
- Provides high primary stability
- Contributes to osseointegration by forming bleeding foci







DETECH IMPLANT surface is made completely alkaline with a special method developed by our R&D team in addition to the SLA (Sand Blested, Large Grift, Acid Etched) protocol. Thanks to the homogeneous and hydrophilic structure obtained on the surface after this process, the osseointegraion process is completed faster and at an ideal rate.





Go Beyond Traditional Practices With Monoblock Implant





With its extended cutter groove structure, it provides excellent primary stability and is suitable for instant loading. Monoblock and neck can be bent. It is designed to be used in single or multiple cement and telescopic restorations.



With its extended cutter groove structure, it provides excellent primary stability and is suitable for instant loading. It is suitable for immobilization or transgingival insertion directly into the alveolar bone in patients with extensive bone loss. Polished surface, monoblock and neck can be bent 15 degrees. It is designed to be used in single or multiple restorations.



Diameter and Length of Detech Implant



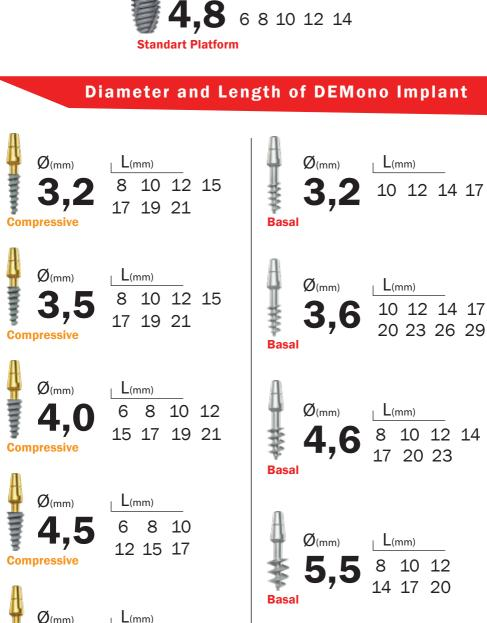
Standart Platform

Narrow Platform $\emptyset_{(mm)}$ $L_{(mm)}$ **4,3** 6 8 10 12 14 **Standart Platform**

 $\emptyset_{(mm)}$ $L_{(mm)}$

3,5 10 12 14







High Strength

Low Tolerances

GINGIVA FORMER

4,5m <u>m</u>	Gingiva Level	Product Code	
-	1 mm	NIB4501	
	2 mm	NIB4502	
	3 mm	NIB4503	
	4 mm	NIB4504	
	5 mm	NIB4505	
	7 mm	NIB4507	



IMPRESSION PARTS



SHOULDER ABUTMENT







4,5mm Narrow

Gingiva Level 1 mm 2 mm 3 mm 4 mm 5 mm











DIGITAL







CAD/CAM TI-BASE









SURGICALKIT



TORQUE RATCHET





